Hybrid chaotic whale-shark optimization algorithm to improve artificial neural network: application to the skin neglected tropical diseases diagnosis

Nyatte Steyve^{1*}, Salomé Ndjakomo², Perabi Steve¹, Triwiyanto⁴ and Ele Pierre³

Laboratory of Technology and applied Sciences, University of Douala, Cameroon¹ Signal, Image and Systems Laboratory, University of Ebolowa, Cameroon² Laboratory of Electrical Engineering, Mechatronic and Signal Treatment, National Advanced School of Engineering, University of Yaoundé 1, Yaoundé, Cameroon³ Health Polytechnic Ministry of Health Surabaya Indonesia⁴

Received: 11-March-2023; Revised: 27-May-2023; Accepted: 01-June-2023 ©2023 Nyatte Steyve et al. This is an open access article distributed under the Creative Commons Attribution (CC BY) License, which permits unrestricted use, distribution, and reproduction in any medium, provided the original work is properly cited.

Abstract

Major neglected tropical diseases (NTDs) can cause skin lesions, leading to increased isolation and stigma among patients. In fact, these skin lesions are often the initial symptoms noticed by patients, even before internal organ or systemic changes occur. The World Health Organization (WHO), through its global health watch, has identified 15 NTDs and aims to eliminate them by 2030 in alignment with MDG target 3.3. Early diagnosis is crucial for achieving this goal, and our work contributes to this objective. With the rapid advancements in machine learning, computer-based diagnosis has made significant progress, particularly in the field of biomedical image diagnosis. In this project, we utilize tools such as artificial neural networks optimized by evolutionary algorithms, including the whale optimization algorithm (WOA), the shark smell optimization (SSO), and a hybrid of these two algorithms (WOA-SSA). These algorithms are initialized by a chaotic map to enhance the identification of skin diseases from clinical images. To train our neural network, we extract relevant features from the images, specifically the gray level co-occurrence matrix (GLCM) features. We then select the most reliable features and apply our optimization algorithm to improve classification accuracy while minimizing mean square error (MSE) and processing time for early and real-time diagnosis. The database used for this project comprises data from hospitals in Cameroon, as well as the Xiangva Hospital of Central South University in China, Our method achieves a global accuracy rate of 95% with the Chao-WOA-SSO hybrid optimization approach, even under varying conditions. Moreover, it demonstrates shorter computation time compared to previous methods. Therefore, it represents a promising solution for expedient and accurate diagnostics.

Keywords

WOA-SSA, NTDs, GLCM, MSE.

1.Introduction

The term "neglected tropical diseases" (NTDs) refers to a collection of infectious illnesses linked to poverty as they occur in remote and poor areas of the tropics and mainly affect poor and "voiceless" populations. However, a large number of NTDs are cutaneous and endemic in most regions, creating an opportunity for integrated disease control. A study in Cameroon examined 1,352 children aged 15 years or younger, 54% of whom were male. 751 (55.6%) of these children had at least one Buruli ulcer (BU) skin lesion, 480 (36%) had a yaws lesion, and 271 (20%) had another type of lesion [1]. The direct consequences for these children are twofold. Firstly, the prolonged morbidity often leads to a long interruption or/and abandonment of going to school. Secondly, amputations or contractures become common, this can disable kids which will not be able to work in the fields. Once they become adults, they will be a burden to society.

In view of the increasing number of cases in recent years and in order to alleviate this situation, endangered countries should step up their efforts for the early detection and treatment of instances. This requires early diagnosis of these diseases [3]. Diagnosis of these infections can be difficult in rural areas because pathological anatomy (PA), the search for acid-fast bacilli (AFB) on smears and Ziehl's stain, culture, PCR (polymerase chain reaction), and

^{*}Author for correspondence

histology in endemic areas [2], which are generally used for diagnosis, are methods that are very difficult to use in areas (poverty and isolation) where these diseases are prevalent. The lack of well-trained personnel also leads to inconsistency in the specificity and sensitivity of the results, a long delay in receiving the results, and the high cost of the tests, which require specialization and configuration of the laboratory.

However, early diagnosis can prevent ulceration by administering antibiotics in the pre-ulcer phase. The WHO's priority research area in 2020 is the development of a rapid and early diagnosis test (for the disease in its early stages), an interest that we share with this institution.

In the literature, alternative non-invasive methods more suitable for endemic areas have emerged in the diagnosis of skin diseases such as skin cancer and the detection of pathogens, including image processing through classical algorithms of "artificial intelligence."Chatterjee et al. [4], in order to solve the difficulty of detecting melanoma and other malignant skin tumors. Chatterjee et al. [4] used morphological pre-processing and a regional texture analysis technique based on fractals (FRTA) to classify and recognize different lesions in order to solve the difficulty of detecting melanoma and other malignant skin tumors. Examined the use of the computing approach in medical imaging analysis for cancer management [5]. Presented in detail several approaches for assessing dermatological parameters such as skin lesion form, appearance, and color in a computerized diagnostic system for skin disease detection [6].

All attempts to apply machine learning to categorize tropical disease lesions have resulted in accuracies of less than 90%. For example, we may quote the work of Zare et al. [7], who created an autonomous detection system for leishmaniasis, and Hu et al. [8-11], who offered an SVM-based technique for diagnosing Buruli ulcer. Bamorovat et al. [12] used artificial neural networks using k-nearest neighbors (KNN), support vector machines (SVM), and multilayer perceptron (MLP) to develop a diagnostic technique for cutaneous leishmaniasis. Overall, the accuracy rates were 87.8%, 86%, and 88%, respectively. According to [13], an 87.09% specificity for leprosy screening using artificial intelligence (AI) and the Random Forest algorithm. R. Barbieri, on the other hand, attained a high classification accuracy (90%) for leprosy diagnosis.

The study [14] developed a model for classifying four categories of skin disorders based on tumor color, subregion, and textural characteristics. The model demonstrated generalization capabilities and classification performance close to 90%. Developed a classification technique for differentiating skin cancers using a new Machine Learning algorithm [15]. The authors obtained a 70% specificity. Similarly, Sáez [16] suggested a comparison investigation of monitored categorizations for determining different phases of the melanoma lesion and acquired a classification performance of 77.6% with a combination of two algorithm of machine learning.

All of these studies that use the feature extraction method of image processing generally have poor results (less than 90% accuracy) of cancer lesions by feature extraction. As previously mentioned, the accuracy of these studies is frequently not as high as we would have anticipated. In contrast, Deep Learning algorithms often give better results on the same datasets [17–21]. However, these algorithms require a large dataset to be efficient. It is impossible for us to have such datasets for neglected tropical diseases because their name says it all.

Therefore, we are looking for a way to optimize multilayer perceptions (MLPs) to improve the results for small datasets because backpropagation is a good approach for MLP optimization and is able to train the weights of the neural network and give better results but it has some drawbacks such as the Blocking in weighted local optima, data-dependent performance, and susceptibility to noisy data.

To solve these problems, many authors have proposed alternative algorithms, such as metaheuristics for the minimization of cost functions and chaotic algorithms for initialization.

The goal is to put up an optimum system for the successful real-time diagnosis of neglected illnesses by optimizing the diagnostic by making it stable and rapid. To increase the classification indices, we will combine certain metaheuristics and chao techniques. Because, according to the authors of [22–24], incorporating metaheuristics can make neural network learning more robust and efficient.

The following are the theories that this effort seeks to validate: The use of a chaotic metaheuristic to optimize a MLP can improve its accuracy and speed.

The major purpose of this research simply presents an intelligent architecture for identifying, extracting, and classifying the many skin lesions that characterize several neglected tropical illnesses.

As improvement, we present a hybrid chaotic metaheuristic for an automated skin lesion detection system, which can assist frontline health workers without cutting-edge technology in identifying lesions in their early stages in real time. To accomplish this purpose, we first give a literature review on neural network optimization in section 2. Section 3 presents the methodologies employed, Section 4 presents the numerous outcomes acquired in this study, and Section 5 proposes a conclusion after a brief discussion.

2.Literature review

The WOA is a revolutionary biological conceptual algorithm based on the community foraging habits of humpback whales. Unfortunately, when addressing complicated problems, it is prone to falling into a locally optimal solution due to its slow convergence and inadequate exploratory phase. To address these issues, [16] incorporates chaotic map into the WOA optimizer. Different chaotic functions are introduced to tune the main parameter of "WOA", which controls the exploration and exploitation phases. In the words of the researchers, the chaos caused by the chaotic systems in the search area is the primary reason for CWOA's improved efficiency. To overcome these concerns, the researchers [25] describe an innovative WOA initialize by a chaotic map (CWOA), in which chaotic search is incorporated into WOA search cycles. The experimental results show that the circular chaotic map is the best. In order to analyze the economic dispatch problems of CHPED and CHPEDW, a chaotic WOA optimization algorithm is developed to minimize fuel costs as well as emissions [26]. Another research on WOA optimization was undertaken by [27], who employed chaos for initialization goal and a learning approach to balance the exploration and growth skills to enable the algorithm WOA find optimal solutions.

Since ANNs are often complex depending on the cost functions used, Chatterjee et al. [28] created a new method called the "chaotic opposition-based whale optimization algorithm" (COWOA). A comparison with alternative optimization approaches shows its efficiency and resilience on different datasets. In the same vein, other authors have worked on the optimization of disease diagnosis by chaotic WOA.

With the aim of accurate and early detection of the brain tumor region, [29] presents a new, improved bio-inspired technique of the WOA for optimal feature selection and weight optimization of the artificial neural network for classification. The results obtained by this last study, despite the improvement in processing time, have limits in terms of error minimization and, consequently, metrics improvement. For this reason, a hybridization of WOA with another metaheuristic to improve its exploitation capacity is considered an efficient solution in the literature [30-32]. It should be noted that in a neural network, population-based metaheuristic algorithms (MHAs) may be employed for more than only optimizing MLP parameters but also for determining learning rules and designing the neural network structure [33, 34]. However, optimizing the network structure, MLP parameters, and learning rules at the same time can significantly increase the complexity of the model [35]. In this research, the MLP is enhance by focusing on picking the most suitable set of weights and biases values. Several MHA is being used to deal with a multitude of situations of engineering and research issues, including image processing [24], photovoltaic system parameter extraction [36–39], electrical power transmission problems [40-41], and artificial intelligence and machine learning optimization [42]. The genetic algorithm (GA) and its multiple hybridizations are widely used in updating parameters (weights and biases), building optimal neural network architectures [23], [43-46] and simultaneously optimising neural network architecture and weights [47]. An application of GA hybridization and back propagation showed a better result in breast cancer classification by AlShourbaji et al. [48] compared to BP alone. In order to enhance the accuracy of MLPs, the authors of [49] proved that the differential evolution algorithm optimised by metaheuristics still shows better results in the

Other metaheuristic algorithms inspired by the social interaction of living organisms have been extensively used to train machine learning algorithms. We can cite the work of [50, 51] who predicted and classified heart disease by optimising an MLP, a Bayesian network, a K-nearest neighbour (K-NN), and a Random Forest (RF) by a particle swarm (PSO), and an ant colony algorithm (ACO) and showed that the best results were gained in terms of precision compared to traditional methods. Other authors have used ACO to optimise MLPs in software estimation of cost functions [52].

classification of medical data.

In the same vein, the bee colony algorithm (ABC) has been widely used in ANN optimisation. Thus, [53] used it for intrusion detection in cloud computing, and [54] used it to predict the heating and cooling of residential buildings. Other applications have validated ABC and its hybrids as an excellent ANN optimization method, including the prediction of earthquake ground motion caused by explosions [55], earthquake prediction [56], an optimal energy management system for isolated microgrids [57], and oil spill detection [58]. The Bacterial Foraging Optimisation Algorithm (BFOA) has also proven to be an excellent method for ANN optimisation. Some of its applications include stock market prediction [59]; Identification of Parkinson's disease [60, 61]; A reliable diagnosis of breast cancer [62].

Other metaheuristics have been proven in ANN optimisation and training; these include: Bat algorithm [63–65]; Biogeography-based optimisation [66–69]; Bird mating-based optimiser [70]; Chemical reaction phenomenon optimisation [71]; Cuckoo search and Levy flight [72–74]; Firefly optimiser [75]; Grey wolf optimiser [76–78]; Invasive Weed Optimisation [79]; Krill Herd Algorithm [80–82]; Moth Behaviour-Based Optimiser [83, 84]; Multi-Verse Optimiser [85–87]; Spider Social Behaviour Optimisation [88, 89]; Tabu Search Algorithm [90].

Despite the introduction of new metaheuristics, their effectiveness, and extensive implementation, due to the exploitation and exploration capabilities of optimisation algorithms, work remains open to new concepts and enhancements to existing models. Few comparison analyses of these algorithms in terms of coverage and efficiency have been conducted [91], and a worldwide result is not yet available. Furthermore, the "no free lunch" thesis asserts that no one optimization technique can solve all problems better than all other MHA [92, 93]. In addition, the local optimum problem and slow convergence in FNN training is still partially unsolved [94]. To optimize ANNs, a new improved version of the EA earthquake algorithm is introduced in this work.

The earthquake optimisation (EA) algorithm was first introduced by Mendez et al. in [95] as a method of tuning a PID controller. It was then validated as a method for training an ANN in [95] through data acquired from GPS sensors and accelerometers of mobile phones, achieving a very high efficiency rate. Like other MHAs, the performance of the EA depends on the first population (initialization). For that we are going to used a logistic chaotic map to improve this initialization.

3.Methods

3.1Theoretical background

The most fundamental form of ANN is a feedforward neural network. Connectivity or weighted links connect all nodes in one layer to all nodes in the subsequent layer. Everything starts with the forward propagation which consists in calculating the output from the initialized weights and comparing the output calculate to the initial target. Consider the following parameters:

 w_{ij} : weight of the i^{th} and coming from the j^{th} ; b_i : i^{th} bias;

 a_i which is the i^{th} neuron activation function and f_i the output after i^{th} neuron are compute by equation 1 and 2 below.

$$f_i = \left(\sum w_{ij} x_i\right) + b_i \tag{1}$$
$$a_i = \frac{1}{1 + e^{-f_i}} \tag{2}$$

The most commonly used cost function is the MSE function (Eq 3), which reduces the error between the calculated and desired output

$$MSE = \frac{1}{N} \sum_{i=1}^{N} (f_i - y_i)^2$$
(3)

To minimize this cost function, we will use a hybrid algorithm presented in the next paragraph.

3.2The hybrid whale-shark model

The WOA is inspired by humpback whale hunting techniques. To catch their meal, humpback whales use bubble nets. The cycle of this approach consists of two phases: the exploration stage and the exploitation part. These phases are mathematically modelled by Equations 4 to 14: Exploration Phase:

$$D = |C * X_{rand}(t) - X(t)|$$
(4)

$$X(t+1) = (X_{rand}(t) - A * D)$$
(5)

$$a = 2 - \frac{2t}{t} \tag{6}$$

$$A = 2 * a * r - a \tag{7}$$

$$C = 2 * r \tag{8}$$

Exploitation

Phase:
$$X(t + 1) =$$

 $\begin{cases} D' * e^{bl} * \cos(2\pi l) + X^*(t), \ p \ge 0.5 \\ X^*(t) - A * D, \ p < 0.5 \end{cases}$
(9)
 $D' = |X^*(t) - X(t)|$
(10)

This work wishes to give a foraging shark colony the capacity to capture prey in a ball. The SOA is described in the section that follows.

The SOA is an algorithm inspired by the hunting behaviour of sharks. The strategy consists of a

forward movement and a rotation around the prey with a certain speed modelled by Equation 11 and Equation 12 below.

$$Y_i^{k+1} = X_i^k + V_i^k \Delta t_k$$
(11)
$$Z_i^{k+1} = Y_i^{k+1} + R * Y_i^{k+1}$$
(12)

With the iteration value, V the speed; X is the compute position;

i the shark number and Y is Forward position; Here we consider $\Delta t_k = 1$ and R = random rotational factor

Shark Smell Algorithm and Whale Optimization Algorithm Hybridization: The process of hybridization here seeks to couple the whale's catching capacity in the form of a gigantic bubble net with the shark's speed and accuracy in its forward propagation stage. This is theoretically represented in the exploitation step by combining Equation 13 and 14.

$$X(t+1) = \begin{cases} D' * e^{bl} * \cos(2\pi l) + X^*(t), \ p \ge 0.5\\ X^*(t) - A * D, \ p < 0.5\\ (13) \end{cases}$$

with

$$D_{i}^{k} = |X^{*}(t) - Y_{i}^{k}(t)| = |X^{*}(t) - X_{i}^{k}(t)V_{i}^{k}(t)\Delta t_{k}|$$
(14)

Since X is randomly initialized as in equation 5, we will do it chaotically using a logistic sequence

3.3Chaotic map

The logistic sequence, which is defined by recurrence in itself by an application of the segment [0, 1] by the equation:

$$x_{n+1} = r x_n (1 - x_n) \tag{15}$$

here n is an integer and denotes the time, x is the dynamic real number, and r a parameter that, when it becomes greater than 4, the application leaves the interval [0, 1]. This application's dynamics exhibit drastically varied behavior depending on the r parameter.

 When r <3, an appealing fixed point appear and eventually turns unstable.
 The application has an attractor for 3< r <3.57 that is a periodic orbit,

- if r = 3.57, the application developed a chaotic fractal behavior.

In the case of r equal 4, we can establish an exact expression of that ergodic invariant measure. When the parameter r increases, we obtain a succession of bifurcations between periodic behavior and chaos, summarized in *Figure 1* opposite.

3.4Chaotic WOA-SSA

To incorporate a chaotic card into our hybrid algorithm, Equation 5 is modified by replacing the "random" initiation with a "logistical" function, resulting in Equation 16.

$$X(t+1) = (rX_n(t)(1 - X_n(t)) - A \times D)$$
(16)

3.5Dataset

In order to identified a Hansen disease, leishmaniasis and Buruli ulcer [3] in their early stages, we collected skin images. The second figure indicates the amount of pics taken for each condition. We have 25 percent leishmaniasis wounds, 40 percent UB lesions, and 35 percent leprosy skin lesions. the total number of photos to be analyzed is 1054. The data in question was gathered from Cameroonian hospitals, as well as from the web (DermNet and 1PSIEL).

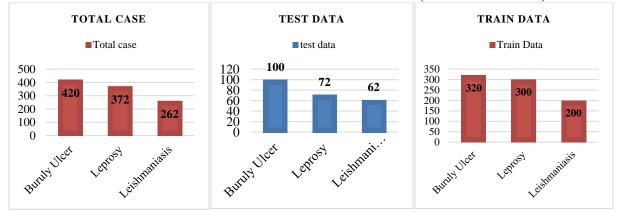


Figure 1 Composition of the dataset

Figure 2 depicts Lesions, which are made up of three columns, each of which describes a disease throughout the processing steps. The first column shows the Buruli Ulcer lesion (a and d), the second

one in the middle is the leishmaniasis lesion (b, e) and the final column present the leishmaniasis lesion (c and f).

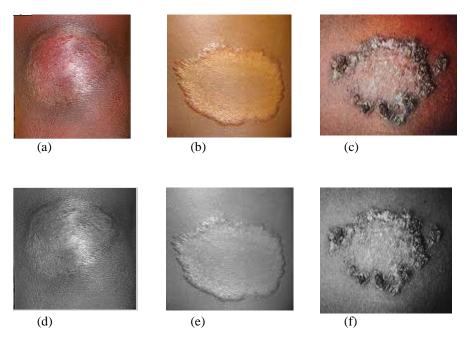


Figure 2 RGB images (a, b, c) and grayscale image (d, e, f).

3.6 Experimentation

The following configuration will be followed during the experimental method. The first step is to convert the RGB image captured by the smartphone into a greyscale image. The following step is to automatically threshold the image in order to binarize it. The picture is morphologically transformed in the third phase, and then distinctive parameters are extracted to serve as an information repository for classification to build a diagnostic model.

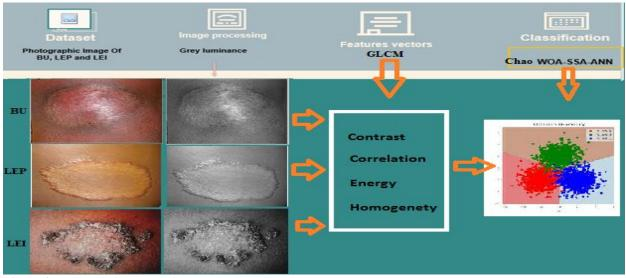


Figure 3 Synopsis of our classification methodology

3.7Data processing

Images are analysed to obtain quantitative GLCM characteristics. The spatial connection of pixels is taken into consideration in this statistical way of assessing texture. GLCM functions define an image's texture by calculating the frequency of occurrence of pairs of pixels in the picture with given values and a specified spatial relationship, forming a GLCM, and then collecting quantifiable metrics from this array. *Table 1* lists the qualities.

Table 1	Features	description
---------	----------	-------------

Features	Description
Contrast	The local differences in the gray-level are
	measured.
Correlation	The combined probability of occurrence of
	the provided pixel pairings is calculated.
Energy	The sum of squared items in the GLCM is
	returned. Also called as consistency.
Homogeneity	The closeness of the dispersion of
	elements in the GLCM diagonal is
	measured.

Mathematically we have in *Table 2* the expressions of the characteristics.

Table 2 Features mathematic model

Angular Second Moment	$\sum_{i,j=1}^{N} P_{i,j}^2$
Energy	\sqrt{ASM}
Contrast	$\sum_{i,j=1}^{N} P_{i,j}(i-j)^2$
Dissimilarity	$\sum_{i,j=1}^{N} P_{i,j} i-j $
Homogeneity	$\sum_{i,j=1}^{N} \frac{P_{i,j}}{(1+(i-j)^2)}$

Each element P_{ij} represents an evaluation of the likelihood that two data point have gray levels i and j at a given relative position.

GLCM features are widely used in the recent literature in the study of systems and the solution of classification problems [96–100]. These excellent results have convinced us of the choice of GLCM for our study.To classify our obtained data, the following algorithm (Pseudocode) is implemented.

1. Initialize the whale and shark populations with a chaotic logistic map

2. Determine the optimum search agent X^* by

evaluating the fitness values of whales and sharks.

3. while $t < t_{max}$

4. compute the value of a Using Equation 9,

$$a = 2 - \frac{2t}{2t}$$

5. **for** each search agent

6. **if** p < 0.5 then

if |A| < 1 then $X_i^k(t+1) = X_i^*(t) - X_i^*(t)$ 7. $A * \left| X_i^*(t) - X_i^k(t) + V_i^k(t) \Delta t_k \right|$ if $|\mathbf{A}| \ge 1$ then $X_i^k(\mathbf{t}+1) =$ $X_{rand}(t) - A * \left| X_i^*(t) - X_i^k(t) + V_i^k(t) \Delta t_k \right|$ 9. end if 10. else if $p \ge 0.5$ then $X_i^k(t+1) = |X^*(t) - X_i^k(t)| +$ 11. $V_i^k(t)\Delta t_k \mid * e^{bl} * \cos(2\pi l) + X^*(t)$ 12. end if 13. end for evaluate the fitness of $X_i^k(t+1)//$ for one 14. whale i = 1 and k number of iterations 15. Update X^* 16 end while

4.Results

4.1Image pre-processing and processing

The final database contains just five columns and 1054 records, with each of them representing an image texture feature as shown by *Table 3*. As previously stated, all characteristics are without dimensions. The outcomes of the feature extractions that will be used as a dataset are presented in this table.

Table	3 Datas	set head				
ID_i	Contr	perim	Corre	Energ	homog	class_
mage	ast	eter	lation	у	eneity	name
UB0	0.333	0.330	0.3195	0.048	0.0305	0
	28585	67223	6315	93594	5412	
UB1	0.415	0.406	0.3977	0.090	0.0640	0
	4408	49668	9315	27868	9162	
UB2	0.278	0.274	0.2577	0.023	0.0141	0
	13387	35667	2124	63016	2988	
UB3	0.155	0.149	0.1361	0.003	0.0009	0
	79108	26761	9162	28217	9757	
UB4	0.153	0.148	0.1432	0.003	0.0010	0
	18713	87157	6828	40517	257	
				•••		

4.2Data analysis

We studied our data using multiple metaheuristic to optimized neural network configurations and compared them to our own hybrid model. *Figure 4* shows the lost function findings that were obtained.

The comparison of the different non-optimized (ANN), optimized WOA-ANN and SSA-ANN WOA-SSO-ANN algorithms with our proposal (Chao-WOA-SSO-ANN) demonstrates improved error-minimization outcomes, time (number of iterations), and accuracy, as shown in *Figure 4* and *Table 4*. Table 4 shows the results of evaluating the NTD dataset using a single neural network. In regards to decreasing errors and accuracy, the hybrid

Chao-WOA-SS0 -MLP produces the best results. *Figure 5* illustrates this information. It displays a

histogram of accuracies, with the highest bar being the SSO-WOA hybrid.

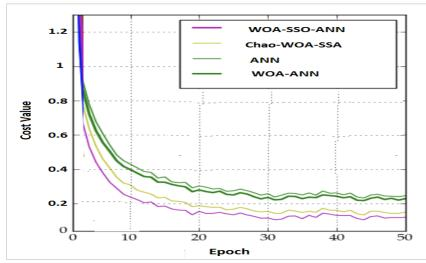
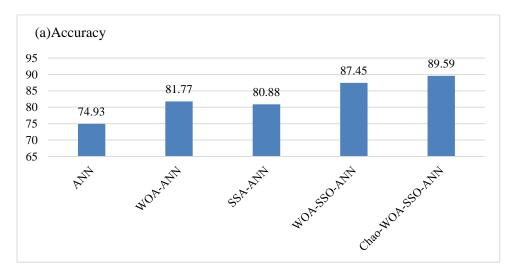


Figure 4 Learning process

 Table 4 The effectiveness of several algorithms

	ANN Configuration 1 hidden layer containing 10 neurons						
		Mean squar	e error		Accuracy (%)		
	Best	Worst	Mean	STD	Best	Worst	
MLP	1.83E-03	1.85E-03	1.78E-03	6.86E-02	74.93	72.11	
WOA-MLP	1.65E-03	1.80E-03	1.63E-03	6.84E-02	81.77	77.21	
SSA-MLP	1.58E-03	1.71E-03	1.59E-03	6.71E-02	80.88	78.88	
WOA-SSO- MLP	9.98E-04	9.83E-04	9.31E-04	5.75E-02	87.45	81.55	
Chao-WOA- SSO-MLP	1.56E-03	1.65E-03	1.55E-03	6.28E-02	91.59	87.98	



15

Nyatte Steyve et al.

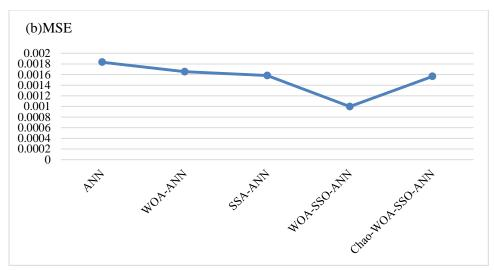


Figure 5 Comparison of accuracies and errors

5.Discussion

5.1 Interpretation of the finding

This study examined a database of skin lesion photos from three neglected tropical illnesses, independent of the epidemiological or clinical history of individuals with leprosy, Buruli ulcer, or leishmaniasis. We discovered that, whereas the illnesses grow essentially equally at their commencement, there is a discernible variation in the pixel distribution of each lesion by analyzing the collected GLCM features using suitable image processing. As a result, using machine learning, we were able to extract a database that may be utilized as a diagnostic tool for neglected tropical illnesses. We enhanced these findings by introducing a novel approach of artificial neural network optimization after analyzing work in the literature about the categorization of NTDs whose accuracy results were always lower than 88% As a consequence, we enhanced these outcomes by presenting a novel way of artificial neural network optimization. The comparison of the various algorithms with our own on our dataset reveals that it is the most accurate way, as shown in *Figures 5* and 6.

This study looked at a database of skin lesion pictures from three neglected tropical diseases, regardless of the patients' epidemiological or clinical history of leprosy, Buruli ulcer, or leishmaniasis. By analysing the gathered data using appropriate image processing, we noticed that, while the diseases grow nearly evenly at the start, there is a detectable variance in the pixel distribution of each lesion. We succeeded to extract a set of data which used as a diagnosis tool for neglected tropical diseases using optimum machine learning. After analyzing work in the literature on the categorization of NTDs whose accuracy results were always lower than 90%, we improved these results by proposing a new method of artificial neural network optimization. And we got 95% accuracy.

5.2 Comparison to other studies

Some writers have concentrated their efforts in the literature on classifying neglected tropical diseases in order to build CAD (Computer-Aided Diagnostic) tools for neglected tropical diseases. Despite the fact that they all begin as nodules or plaques; no author has attempted to designate a group of various tropical disorders. We were successful in our endeavor. The table that follows compares the outcomes in terms of technique and quantity.

The juxtaposition of the different methods with our own on our dataset reveals that it is the most accurate way, as shown in *Figures* 6 and 7 to classify our dataset.

Table 5 Performance of various algorithms on various neural network structures

Research	illness			Data	Data		
	Buruli ulcer	Leishmaniasis	Leprosy	Images	Clinical data	Accuracy	
Hu et al. [11]	YES	-	-	26	NO	85.70%	

Research	illness			Data		
	Buruli ulcer	Leishmaniasis	Leprosy	Images	Clinical data	Accuracy
Bamorovat et al. [12]	-	YES	-	300	NO	50%
De et al. [13]	-	-	YES	1229	587	90%
Steyve et al.[3]	YES	YES	YES	1054	NO	95%



Figure 6 Comparison of the result

5.3 Weaknesses or limitation

We consider that the number of photos is still insufficient. As a result, we will continue to gather photographs in the field while simultaneously using data augmentation approaches to broaden our data base and so increase the dependability of our study. However, we must additionally include information such as socio-geographical and clinical aspects of the disorders under consideration.

5.4 Implication to society

This application's high accuracy (95%) provides a multi-platform solution to help the characterisation and categorization of various neglected illnesses in remote communities in Cameroon and throughout the world. In this approach, we are contributing to the WHO's objective of eliminating NTDs by 2030.We consider that the amount of photos is still insufficient. As a result, we will continue to gather photographs in simultaneously the field while using data augmentation approaches to broaden our data base and so increase the dependability of our study. This can give a multi-platform technique for supporting the characterisation and categorization of numerous neglected illnesses in Cameroon and throughout the world. In this way, we are contributing to the WHO's objective of eliminating NTDs by 2030.

6.Conclusion and future work

The primary objective of this research is to demonstrate the feasibility of optimizing the classification (diagnosis) of neglected tropical diseases such as Buruli Ulcer, leprosy, and leishmaniasis by enhancing ANN using metaheuristic algorithms hybridized with a chaotic map. The experimental findings in most assessment scenarios indicated excellent performance when employing the hybridization of two metaheuristics, namely WOA-SSO, initialized by a chaotic map. In comparison to alternative optimization methodologies, the achieved accuracy rate of 92% substantiates the effectiveness of the proposed methodology for training the FNN. As part of future work, data augmentation and feature selection techniques will be implemented to further enhance the results.

Acknowledgment

None.

Conflicts of interest

The authors have no conflicts of interest to declare.

References

 O. WHO meeting on Buruli ulcer and other cutaneous neglected tropical diseases: final report: 25-27 March 2019: WHO headquarters Geneva, Switzerland. World Health Organization; 2019.

- [2] Abgueguen P, Pichard E, Aubry J. Buruli ulcer or Mycobacterium ulcerans infection. Medicine and Infectious Diseases. 2010; 40(2):60-9.
- [3] Steyve N, Steve P, Ghislain M, Ndjakomo S. Optimized real-time diagnosis of neglected tropical diseases by automatic recognition of skin lesions. Informatics in Medicine Unlocked. 2022.
- [4] Chatterjee S, Dey D, Munshi S. Integration of morphological preprocessing and fractal based feature extraction with recursive feature elimination for skin lesion types classification. Computer methods and programs in biomedicine. 2019; 178:201-18.
- [5] Udrea A, Mitra GD, Costea D, Noels EC, Wakkee M, Siegel DM, et al. Accuracy of a smartphone application for triage of skin lesions based on machine learning algorithms. Journal of the European Academy of Dermatology and Venereology. 2020; 34(3):648-55.
- [6] Maglogiannis I, Doukas CN. Overview of advanced computer vision systems for skin lesions characterization. IEEE Transactions on Information Technology in Biomedicine. 2009; 13(5):721-33.
- [7] Zare M, Akbarialiabad H, Parsaei H, Asgari Q, Alinejad A, Bahreini MS, et al. A machine learning-based system for detecting leishmaniasis in microscopic images. BMC Infectious Diseases. 2022; 22(1):1-6.
- [8] Hu R. Automatic recognition of buruli ulcer images on smart handheld devices (Doctoral Dissertation). 2013.
- [9] Hu R, Queen CM, Zouridakis G. Lesion border detection in Buruli ulcer images. In annual international conference of the IEEE engineering in medicine and biology society 2012 (pp. 5380-3). IEEE.
- [10] Hu R, Queen C, Zouridakis G. A novel tool for detecting Buruli ulcer disease based on multispectral image analysis on handheld devices. In IEEE-EMBS international conference on biomedical and health informatics (BHI) 2014 (pp. 37-40). IEEE.
- [11] Hu R, Queen CM, Zouridakis G. Detection of Buruli ulcer disease: preliminary results with dermoscopic images on smart handheld devices. In point-of-care healthcare technologies (PHT) 2013 (pp. 168-71). IEEE.
- [12] Bamorovat M, Sharifi I, Rashedi E, Shafiian A, Sharifi F, Khosravi A, Tahmouresi A. A novel diagnostic and prognostic approach for unresponsive patients with anthroponotic cutaneous leishmaniasis using artificial neural networks. PLoS One. 2021; 16(5).
- [13] De Souza ML, Lopes GA, Branco AC, Fairley JK, Fraga LA. Leprosy screening based on artificial intelligence: development of a cross-platform app. JMIR mHealth and uHealth. 2021; 9(4).
- [14] Shimizu K, Iyatomi H, Celebi ME, Norton KA, Tanaka M. Four-class classification of skin lesions with task decomposition strategy. IEEE Transactions on Biomedical Engineering. 2014; 62(1):274-83.
- [15] Rastgoo M, Garcia R, Morel O, Marzani F. Automatic differentiation of melanoma from dysplastic nevi. Computerized Medical Imaging and Graphics. 2015; 43:44-52.

- [16] Sáez A, Sánchez-Monedero J, Gutiérrez PA, Hervás-Martínez C. Machine learning methods for binary and multiclass classification of melanoma thickness from dermoscopic images. IEEE Transactions on Medical Imaging. 2015; 35(4):1036-45.
- [17] Hosny KM, Kassem MA, Foaud MM. Skin cancer classification using deep learning and transfer learning. In 9th cairo international biomedical engineering conference (CIBEC) 2018 (pp. 90-3). IEEE.
- [18] Baig R, Bibi M, Hamid A, Kausar S, Khalid S. Deep learning approaches towards skin lesion segmentation and classification from dermoscopic images-a review. Current Medical Imaging. 2020; 16(5):513-33.
- [19] Anand V, Gupta S, Koundal D, Nayak SR, Barsocchi P, Bhoi AK. Modified U-net architecture for segmentation of skin lesion. Sensors. 2022; 22(3).
- [20] Benyahia S, Meftah B, Lézoray O. Multi-features extraction based on deep learning for skin lesion classification. Tissue and Cell. 2022; 74.
- [21] Ding J, Song J, Li J, Tang J, Guo F. Two-stage deep neural network via ensemble learning for melanoma classification. Frontiers in Bioengineering and Biotechnology. 2022; 9:1355.
- [22] Abualigah L, Abd Elaziz M, Shehab M, Ahmad Alomari O, Alshinwan M, Alabool H, et al. Hybrid harris hawks optimization with differential evolution for data clustering. In metaheuristics in machine learning: theory and applications 2021 (pp. 267-99). Cham: Springer International Publishing.
- [23] Agushaka JO, Ezugwu AE. Initialisation approaches for population-based metaheuristic algorithms: a comprehensive review. Applied Sciences. 2022; 12(2).
- [24] Du N, Luo Q, Du Y, Zhou Y. Color image enhancement: a metaheuristic chimp optimization algorithm. Neural Processing Letters. 2022; 54(6):4769-808.
- [25] Murlidhar BR, Nguyen H, Rostami J, Bui X, Armaghani DJ, Ragam P, Mohamad ET. Prediction of flyrock distance induced by mine blasting using a novel Harris Hawks optimization-based multi-layer perceptron neural network. Journal of Rock Mechanics and Geotechnical Engineering. 2021; 13(6):1413-27.
- [26] Paul C, Roy PK, Mukherjee V. Chaotic whale optimization algorithm for optimal solution of combined heat and power economic dispatch problem incorporating wind. Renewable Energy Focus. 2020; 35:56-71.
- [27] Chen H, Li W, Yang X. A whale optimization algorithm with chaos mechanism based on quasiopposition for global optimization problems. Expert Systems with Applications. 2020; 158.
- [28] Chatterjee R, Mukherjee R, Roy PK, Pradhan DK. Chaotic oppositional-based whale optimization to train a feed forward neural network. Soft Computing. 2022; 26(22):12421-43.
- [29] Gong S, Gao W, Abza F. Brain tumor diagnosis based on artificial neural network and a chaos whale

optimization algorithm. Computational Intelligence. 2020; 36(1):259-75.

- [30] Nguyen H, Bui XN, Tran QH, Nguyen DA, Hoa LT, Le QT, Giang LT. Predicting blast-induced ground vibration in open-pit mines using different natureinspired optimization algorithms and deep neural network. Natural Resources Research. 2021; 30:4695-717.
- [31] Alameer Z, Abd Elaziz M, Ewees AA, Ye H, Jianhua Z. Forecasting gold price fluctuations using improved multilayer perceptron neural network and whale optimization algorithm. Resources Policy. 2019; 61:250-60.
- [32] Diop L, Samadianfard S, Bodian A, Yaseen ZM, Ghorbani MA, Salimi H. Annual rainfall forecasting using hybrid artificial intelligence model: integration of multilayer perceptron with whale optimization algorithm. Water Resources Management. 2020; 34:733-46.
- [33] Dogo EM, Afolabi OJ, Nwulu NI, Twala B, Aigbavboa CO. A comparative analysis of gradient descent-based optimization algorithms on convolutional neural networks. In international conference on computational techniques, electronics and mechanical systems (CTEMS) (pp. 92-9). IEEE.
- [34] Faris H, Aljarah I, Al-Madi N, Mirjalili S. Optimizing the learning process of feedforward neural networks using lightning search algorithm. International Journal on Artificial Intelligence Tools. 2016; 25(06).
- [35] Meng Z, Li G, Wang X, Sait SM, Yıldız AR. A comparative study of metaheuristic algorithms for reliability-based design optimization problems. Archives of Computational Methods in Engineering. 2021; 28:1853-69.
- [36] Ndjakomo Essiane S, Gnetchejo PJ, Ele P, Chen Z. Faults detection and identification in PV array using kernel principal components analysis. International Journal of Energy and Environmental Engineering. 2022; 13(1):153-78.
- [37] Ndi FE, Perabi SN, Ndjakomo SE, Abessolo GO, Mengata GM. Estimation of single-diode and two diode solar cell parameters by equilibrium optimizer method. Energy Reports. 2021; 7:4761-8.
- [38] Nicaire NF, Steve PN, Salome NE, Grégroire AO. Parameter estimation of the photovoltaic system using bald eagle search (BES) algorithm. International Journal of Photoenergy. 2021; 2021:1-20.
- [39] Gnetchejo PJ, Essiane SN, Ele P, Wamkeue R, Wapet DM, Ngoffe SP. Enhanced vibrating particles system algorithm for parameters estimation of photovoltaic system. Journal of Power and Energy Engineering. 2019; 7(08).
- [40] Amigue FF, Essiane SN, Ngoffe SP, Ondoa GA, Mengounou GM, Nna PN. Optimal integration of photovoltaic power into the electricity network using Slime mould algorithms: application to the interconnected grid in North Cameroon. Energy Reports. 2021; 7:6292-307.
- [41] Amigue FF, Essiane SN, Ngoffe SP, Nelem AT. Optimal placement and sizing of distributed energy

generation in an electrical network using the hybrid algorithm of bee colonies and Newton Raphson. Journal of Power and Energy Engineering. 2020; 8(6):9-21.

- [42] Karimi-Mamaghan M, Mohammadi M, Meyer P, Karimi-Mamaghan AM, Talbi EG. Machine learning at the service of meta-heuristics for solving combinatorial optimization problems: a state-of-theart. European Journal of Operational Research. 2022; 296(2):393-422.
- [43] Kumar D. Meta-heuristic techniques to train artificial neural networks for medical image classification: a review. Recent Advances in Computer Science and Communications (Formerly: Recent Patents on Computer Science). 2022; 15(4):513-30.
- [44] Bansal P, Lamba R, Jain V, Jain T, Shokeen S, Kumar S, et al. GGA-MLP:a greedy genetic algorithm to optimize weights and biases in multilayer perceptron. Contrast Media & Molecular Imaging. 2022.
- [45] Bhandari A, Tripathy BK, Jawad K, Bhatia S, Rahmani MK, Mashat A. Cancer detection and prediction using genetic algorithms. Computational Intelligence and Neuroscience. 2022.
- [46] Abu Khurma R, Aljarah I, Sharieh A, Abd Elaziz M, Damaševičius R, Krilavičius T. A review of the modification strategies of the nature inspired algorithms for feature selection problem. Mathematics. 2022; 10(3):464.
- [47] Rivero D, Dorado J, Fernández-Blanco E, Pazos A. A genetic algorithm for ANN design, training and simplification. In bio-inspired systems: computational and ambient intelligence: 10th international workconference on artificial neural networks, IWANN 2009, Salamanca, Spain, , 2009. Proceedings, Part I 10 2009 (pp. 391-8). Springer Berlin Heidelberg.
- [48] AlShourbaji I, Kachare P, Zogaan W, Muhammad LJ, Abualigah L. Learning features using an optimized artificial neural network for breast cancer diagnosis. SN Computer Science. 2022; 3(3).
- [49] Raziani S, Ahmadian S, Jalali SM, Chalechale A. An efficient hybrid model based on modified whale optimization algorithm and multilayer perceptron neural network for medical classification problems. Journal of Bionic Engineering. 2022; 19(5):1504-21.
- [50] Khourdifi Y, Bahaj M. Heart disease prediction and classification using machine learning algorithms optimized by particle swarm optimization and ant colony optimization. International Journal of Intelligent Engineering and Systems. 2019; 12(1):242-52.
- [51] Khourdifi Y, Bahaj M. K-nearest neighbour model optimized by particle swarm optimization and ant colony optimization for heart disease classification. In big data and smart digital environment 2019 (pp. 215-224). Springer International Publishing.
- [52] Mousavirad SJ, Schaefer G, Ebrahimpour-Komleh H. Optimising connection weights in neural networks using a memetic algorithm incorporating chaos theory. In metaheuristics in machine learning: theory and

applications 2021 (pp. 169-92). Cham: Springer International Publishing.

- [53] Hajimirzaei B, Navimipour NJ. Intrusion detection for cloud computing using neural networks and artificial bee colony optimization algorithm. ICT Express. 2019; 5(1):56-9.
- [54] Zhou G, Moayedi H, Bahiraei M, Lyu Z. Employing artificial bee colony and particle swarm techniques for optimizing a neural network in prediction of heating and cooling loads of residential buildings. Journal of Cleaner Production. 2020; 254.
- [55] Taheri K, Hasanipanah M, Golzar SB, Majid MZ. A hybrid artificial bee colony algorithm-artificial neural network for forecasting the blast-produced ground vibration. Engineering with Computers. 2017; 33:689-700.
- [56] Shah H, Ghazali R, Nawi NM. Using artificial bee colony algorithm for MLP training on earthquake time series data prediction. arXiv preprint arXiv:1112.4628. 2011.
- [57] Marzband M, Azarinejadian F, Savaghebi M, Guerrero JM. An optimal energy management system for islanded microgrids based on multiperiod artificial bee colony combined with Markov chain. IEEE Systems Journal. 2015; 11(3):1712-22.
- [58] Özkan C, Öztürk C, Sunar F, Karaboğa D. The artificial bee colony algorithm in training artificial neural network for oil spill detection. Neural Network World. 2011; 21(6).
- [59] Majhi R, Panda G, Sahoo G, Dash PK, Das DP. Stock market prediction of S&P 500 and DJIA using bacterial foraging optimization technique. In congress on evolutionary computation 2007 (pp. 2569-75). IEEE.
- [60] Pereira LA, Rodrigues D, Ribeiro PB, Papa JP, Weber SA. Social-spider optimization-based artificial neural networks training and its applications for Parkinson's disease identification. In 27th international symposium on computer-based medical systems 2014 (pp. 14-7). IEEE.
- [61] Cai Z, Gu J, Wen C, Zhao D, Huang C, Huang H, et al. An intelligent Parkinson's disease diagnostic system based on a chaotic bacterial foraging optimization enhanced fuzzy KNN approach. Computational and mathematical methods in medicine. 2018.
- [62] Punitha S, Amuthan A, Joseph KS. An intelligent artificial bee colony and adaptive bacterial foraging optimization scheme for reliable breast cancer diagnosis. Recent Advances in Computer Science and Communications (Formerly: Recent Patents on Computer Science). 2021; 14(8):2449-63.
- [63] Ghanem WA, Jantan A. A new approach for intrusion detection system based on training multilayer perceptron by using enhanced Bat algorithm. Neural Computing and Applications. 2020; 32:11665-98.
- [64] Agrawal U, Arora J, Singh R, Gupta D, Khanna A, Khamparia A. Hybrid wolf-bat algorithm for optimization of connection weights in multi-layer perceptron. ACM Transactions on Multimedia

Computing, Communications, and Applications (TOMM). 2020; 16(1s):1-20.

- [65] Gupta TK, Raza K. Optimization of artificial neural network: a bat algorithm-based approach. In intelligent systems design and applications: 21st international conference on intelligent systems design and applications (ISDA 2021) Held During 2021(pp. 286-95). Cham: Springer International Publishing.
- [66] Pham BT, Nguyen MD, Bui KT, Prakash I, Chapi K, Bui DT. A novel artificial intelligence approach based on multi-layer perceptron neural network and biogeography-based optimization for predicting coefficient of consolidation of soil. Catena. 2019; 173:302-11.
- [67] Moayedi H, Osouli A, Bui DT, Kok Foong L, Nguyen H, Kalantar B. Two novel neural-evolutionary predictive techniques of dragonfly algorithm (DA) and biogeography-based optimization (BBO) for landslide susceptibility analysis. Geomatics, Natural Hazards and Risk. 2019; 10(1):2429-53.
- [68] Shahab S, Hessam S, Vahdat S, Asl IM, Kazemipoor M, Rabczuk T. Parkinson's disease detection using biogeography-based optimization. computer science and mathematics.2019.
- [69] Wang SH, Zhang Y, Li YJ, Jia WJ, Liu FY, Yang MM, Zhang YD. Single slice based detection for Alzheimer's disease via wavelet entropy and multilayer perceptron trained by biogeography-based optimization. Multimedia Tools and Applications. 2018; 77:10393-417.
- [70] Devikanniga D, Vetrivel K, Badrinath N. Review of meta-heuristic optimization based artificial neural networks and its applications. In journal of physics: conference series 2019 (p. 012074). IOP Publishing.
- [71] Nayak SC, Misra BB, Behera HS. Artificial chemical reaction optimization of neural networks for efficient prediction of stock market indices. Ain Shams Engineering Journal. 2017; 8(3):371-90.
- [72] Jaddi NS, Abdullah S, Abdul Malek M. Master-leaderslave cuckoo search with parameter control for ANN optimization and its real-world application to water quality prediction. PloS one. 2017; 12(1).
- [73] Nawi NM, Khan A, Rehman MZ. A new levenberg marquardt based back propagation algorithm trained with cuckoo search. Procedia Technology. 2013; 11:18-23.
- [74] Chatterjee S, Banerjee S, Basu P, Debnath M, Sen S. Cuckoo search coupled artificial neural network in detection of chronic kidney disease. In 1st international conference on electronics, materials engineering and nano-technology (IEMENTech) 2017 (pp. 1-4). IEEE.
- [75] Shamshirband S, Esmaeilbeiki F, Zarehaghi D, Neyshabouri M, Samadianfard S, Ghorbani MA, et al. Comparative analysis of hybrid models of firefly optimization algorithm with support vector machines and multilayer perceptron for predicting soil temperature at different depths. Engineering Applications of Computational Fluid Mechanics. 2020; 14(1):939-53.

- [76] Claywell R, Nadai L, Felde I, Ardabili S, Mosavi A. Adaptive neuro-fuzzy inference system and a multilayer perceptron model trained with grey wolf optimizer for predicting solar diffuse fraction. Entropy. 2020; 22(11).
- [77] Samadianfard S, Darbandi S, Salwana E, Nabipour N, Mosavi A. Predicting soil electrical conductivity using multi-layer perceptron integrated with Grey Wolf Optimizer. J. Geochem. Explor.. 2020.
- [78] Sahoo A, Samantaray S, Ghose DK. Multilayer perceptron and support vector machine trained with grey wolf optimiser for predicting floods in Barak river, India. Journal of Earth System Science. 2022; 131(2).
- [79] Movassagh AA, Alzubi JA, Gheisari M, Rahimi M, Mohan S, Abbasi AA, Nabipour N. Artificial neural networks training algorithm integrating invasive weed optimization with differential evolutionary model. Journal of Ambient Intelligence and Humanized Computing. 2021:1-9.
- [80] Guan Y, Mohammadi B, Pham QB, Adarsh S, Balkhair KS, Rahman KU, et al. A novel approach for predicting daily pan evaporation in the coastal regions of Iran using support vector regression coupled with krill herd algorithm model. Theoretical and Applied Climatology. 2020; 142:349-67.
- [81] Younis SA. Hepatitis C virus prediction using krill herd trained artificial neural network (Master's thesis, Altınbaş University, Graduate Education Institute).
- [82] Ashrafzadeh A, Ghorbani MA, Biazar SM, Yaseen ZM. Evaporation process modelling over northern Iran: application of an integrative data-intelligence model with the krill herd optimization algorithm. Hydrological Sciences Journal. 2019; 64(15):1843-56.
- [83] Ahmadian S, Jalali SM, Raziani S, Chalechale A. An efficient cardiovascular disease detection model based on multilayer perceptron and moth-flame optimization. Expert Systems. 2022; 39(4).
- [84] Yang Z. FMFO: floating flame moth-flame optimization algorithm for training multi-layer perceptron classifier. Applied Intelligence. 2023; 53(1):251-71.
- [85] Zhang X, Nguyen H, Choi Y, Bui XN, Zhou J. Novel extreme learning machine-multi-verse optimization model for predicting peak particle velocity induced by mine blasting. Natural Resources Research. 2021; 30:4735-51.
- [86] Nayak SC, Misra BB. A chemical-reactionoptimization-based neuro-fuzzy hybrid network for stock closing price prediction. Financial Innovation. 2019; 5(1):38.
- [87] Bousmaha R, Hamou RM, Amine A. Automatic selection of hidden neurons and weights in neural networks for data classification using hybrid particle swarm optimization, multi-verse optimization based on Lévy flight. Evolutionary Intelligence. 2022; 15(3):1695-714.
- [88] Arun GK, Venkatachalapathy K. Intelligent feature selection with social spider optimization based

artificial neural network model for credit card fraud detection. IIOABJ. 2020; 11(2):85-91.

- [89] Nayak M, Das S, Bhanja U, Senapati MR. Financial time-series prediction with feature selection using simplex method based social spider optimization algorithm. Indian Journal of Computer Science and Engineering, SCOPUS Indexed. 2021; 12(2):326-47.
- [90] Gupta TK, Raza K. Optimizing deep feedforward neural network architecture: a tabu search based approach. Neural Processing Letters. 2020; 51:2855-70.
- [91] Yadav A, Vishwakarma DK. A comparative study on bio-inspired algorithms for sentiment analysis. Cluster Computing. 2020; 23:2969-89.
- [92] Aljarah I, Faris H, Mirjalili S. Optimizing connection weights in neural networks using the whale optimization algorithm. Soft Computing. 2018; 22:1-5.
- [93] Heidari AA, Faris H, Aljarah I, Mirjalili S. An efficient hybrid multilayer perceptron neural network with grasshopper optimization. Soft Computing. 2019; 23:7941-58.
- [94] Ojha VK, Abraham A, Snášel V. Metaheuristic design of feedforward neural networks: A review of two decades of research. Engineering Applications of Artificial Intelligence. 2017; 60:97-116.
- [95] Mendez E, Ortiz A, Ponce P, Acosta J, Molina A. Mobile phone usage detection by ann trained with a metaheuristic algorithm. Sensors. 2019; 19(14).
- [96] Alyami J, Sadad T, Rehman A, Almutairi F, Saba T, Bahaj SA, Alkhurim A. Cloud computing-based framework for breast tumor image classification using fusion of AlexNet and GLCM texture features with ensemble multi-kernel support vector machine (MK-SVM). Computational Intelligence and Neuroscience. 2022.
- [97] Khaldi B, Khaldi Y, Azzaoui H, Aiadi O, Kherfi ML. Morphological Operations and Artificial Neural Networks for Multi-scale colored texture classification. In 4th international conference on pattern analysis and intelligent systems (PAIS) 2022 (pp. 1-6). IEEE.
- [98] Aggarwal AK. Learning texture features from glcm for classification of brain tumor mri images using random forest classifier. Transactions on Signal Processing. 2022; 18:60-3.
- [99] Ataky ST, Saqui D, de Matos J, de Souza Britto Junior A, Lameiras Koerich A. Multiscale analysis for improving texture classification. Applied Sciences. 2023; 13(3).
- [100] Anand R, Shanthi T, Sabeenian RS, Paramasivam ME, Manju K. GLCM feature-based texture image classification using support vector machine. In 3rd EAI international conference on big data innovation for sustainable cognitive computing 2022 (pp. 143-54). Cham: Springer International Publishing.



Nyatte Steyve is an Assistant Professor in the Computer Science and Engineering department at University of Douala, Cameroon. He completed his Bachelor of Engineering (B.E.) and M.Tech degree in Computer Science and Artificial intelligence. He has more than 15 publications in

reputed peer-reviewed national and international journals and conferences. His research interests include Data Mining, Optimization, Machine Learning, Cloud Computing, and Artificial Intelligence. Email: ssteyve@gmail.com



Salomé Ndjakomo is a director of HTTTC and Head of Department at University of Douala/University of Ebolowa Cameroon Disciplines: Electrical Engineering Skills and expertise: Electrical Power Engineering Power Systems Simulation MATLAB Simulation Electrical & Electronics

Engineering, Renewable Energy Technologies, Power Electronics, Power Systems Modelling and Harmonics Activity.

Email: salomendjakomo@gmail.com



Perabi Steve is affiliated with Ngoffe University of Douala, Cameroon, specializing in disciplines such as Mechanical Engineering, Control Systems Engineering, and Electrical Engineering. His skills and expertise encompass areas such as Hybrid Systems, Photovoltaics, Materials

Modelization, Electrical Power Engineering, Power Electronics, Power Converters, Inverters, Power Microgrids, Optimization, Maintenance of Electrical and Machinery Equipment, Electrical and Electronics Engineering, Transformers, Power System Stability, Voltage Regulation, and Electrical Protection. Email: perabingoffe@gmail.com



Triwivanto is an Associate Professor PhD (IEEE Member) Professor (Associate) at Health Polytechnic Ministry of Health Surabaya Indonesia. My current research on biomedical signal processing, Muscle fatigue analysis using electromyography, angle Ioint

estimation using electromyography, and Upper limb exoskeleton Disciplines: Electronic Engineering Control Systems Engineering Biomedical Engineering Skills and expertise: Electrical & Electronics Engineering Signal Processing Digital Signal Processing and Signal Analysis Languages.

Email: triwiyanto@ieee.org



Ele Pierre is a Doctor of Philosophy degree from University of Yaounde I, Cameroon. His skills and expertise include Neuro-Fuzzy systems, data compression, image processing, and compression techniques.

Email: pierre_ele@yahoo.fr